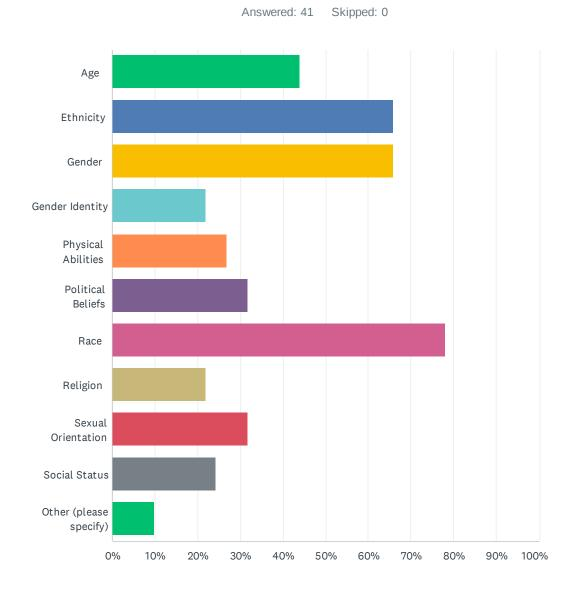
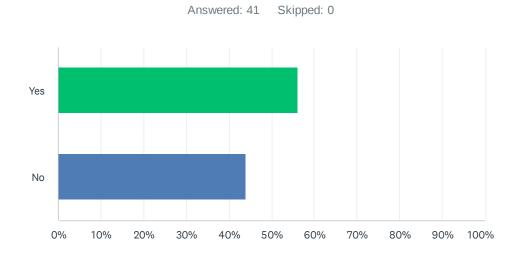
Q1 When you hear the word diversity for your business or the business community, what word(s) come to mind? Please select all that may apply.



Monroe Chamber of Commerce Community Diversity Survey

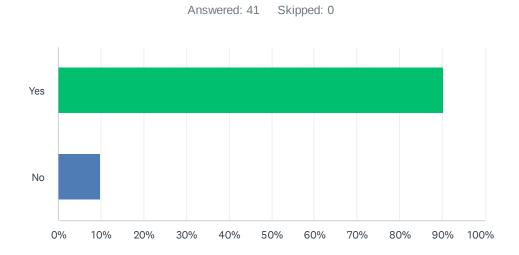
ANSWER CHOICES	RESPONSES	
Age	43.90%	18
Ethnicity	65.85%	27
Gender	65.85%	27
Gender Identity	21.95%	9
Physical Abilities	26.83%	11
Political Beliefs	31.71%	13
Race	78.05%	32
Religion	21.95%	9
Sexual Orientation	31.71%	13
Social Status	24.39%	10
Other (please specify)	9.76%	4
Total Respondents: 41		

Q2 Do you believe our business community represents diversity?



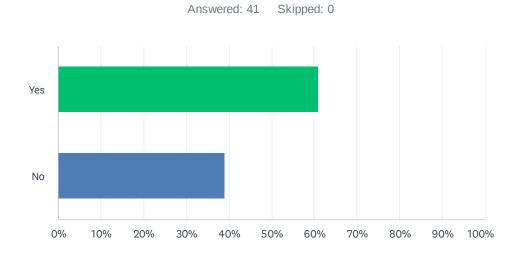
ANSWER CHOICES	RESPONSES	
Yes	56.10%	23
No	43.90%	18
TOTAL		41

Q3 Do you believe your business values diverse opinions and ideas?



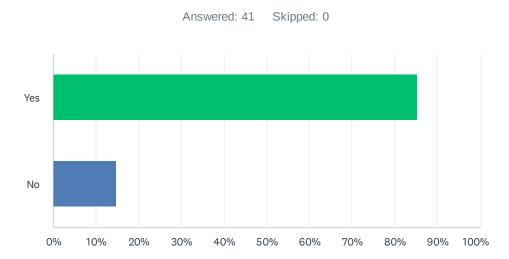
ANSWER CHOICES	RESPONSES	
Yes	90.24%	37
No	9.76%	4
TOTAL		41

Q4 Has your business taken part in any diversity or harassment training?



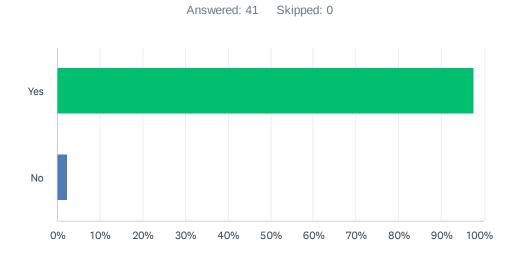
ANSWER CHOICES	RESPONSES	
Yes	60.98%	25
No	39.02%	16
TOTAL		41

Q5 Do you believe your business has proper procedures and policies in place to take appropriate action if harassment or discrimination were reported?



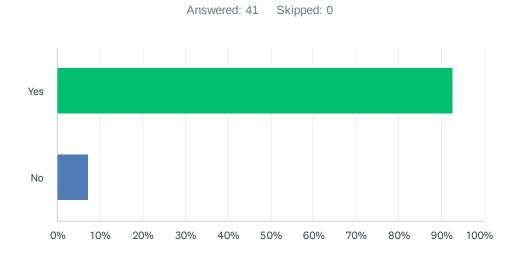
ANSWER CHOICES	RESPONSES	
Yes	85.37%	35
No	14.63%	6
TOTAL		41

Q6 Do you believe your business would take appropriate action if harassment or discrimination were reported?



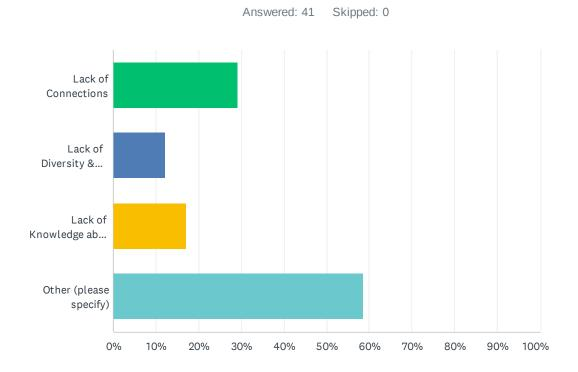
ANSWER CHOICES	RESPONSES	
Yes	97.56%	40
No	2.44%	1
TOTAL		41

Q7 Do you believe people of all cultures and backgrounds are valued and respected at your organization?



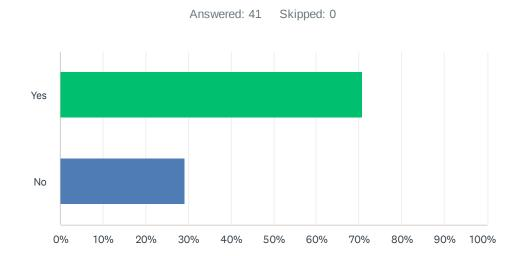
ANSWER CHOICES	RESPONSES	
Yes	92.68%	38
No	7.32%	3
TOTAL		41

Q8 What barriers, if any, do you feel prevent you from being part of economic decisions affecting your business?



ANSWER CHOICES	RESPONSES	
Lack of Connections	29.27%	12
Lack of Diversity & Inclusion	12.20%	5
Lack of Knowledge about the community	17.07%	7
Other (please specify)	58.54%	24
Total Respondents: 41		

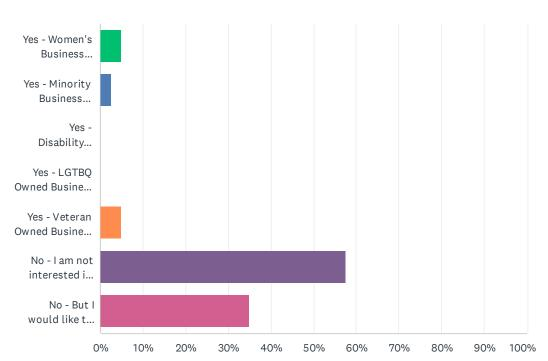
Q9 Do you feel included in Chamber business decisions or Chamber direction?



ANSWER CHOICES	RESPONSES	
Yes	70.73%	29
No	29.27%	12
TOTAL		41

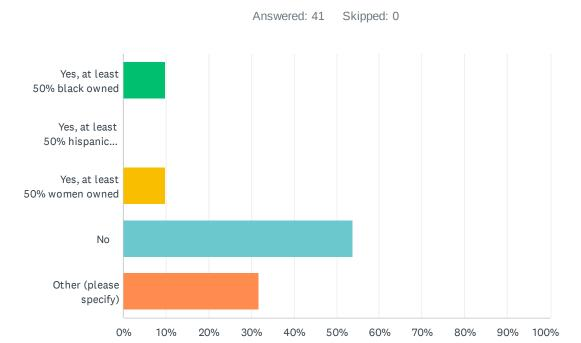
Q10 Do you hold any of the following "Diverse Business Enterprise" certifications?





ANSWER CHOICES	RESPONSE	S
Yes - Women's Business Enterprise (WBE) Certification	5.00%	2
Yes - Minority Business Enterprise (MBE) Certification	2.50%	1
Yes - Disability Owned Business Enterprise Certification	0.00%	0
Yes - LGTBQ Owned Business Enterprise Certification	0.00%	0
Yes - Veteran Owned Business Enterprise Certification	5.00%	2
No - I am not interested in Diverse Business Enterprise Certifications	57.50%	23
No - But I would like to learn more about how to become certified as a Diverse Business Enterprise	35.00%	14
Total Respondents: 40		

Q11 Would your business be considered diverse or minority owned and to what degree?



ANSWER CHOICES	RESPONSES	
Yes, at least 50% black owned	9.76%	4
Yes, at least 50% hispanic owned	0.00%	0
Yes, at least 50% women owned	9.76%	4
No	53.66%	22
Other (please specify)	31.71%	13
Total Respondents: 41		

Q12 What can we do to highlight diversity or better represent the community in businesses?

Answered: 41 Skipped: 0

Q13 Would you like to be contacted about this survey?

Answered: 10 Skipped: 31

ANSWER CHOICES	RESPONSES	
Name	100.00%	10
Company	0.00%	0
Address	0.00%	0
Address 2	0.00%	0
City/Town	0.00%	0
State/Province	0.00%	0
ZIP/Postal Code	0.00%	0
Country	0.00%	0
Email Address	100.00%	10
Phone Number	100.00%	10